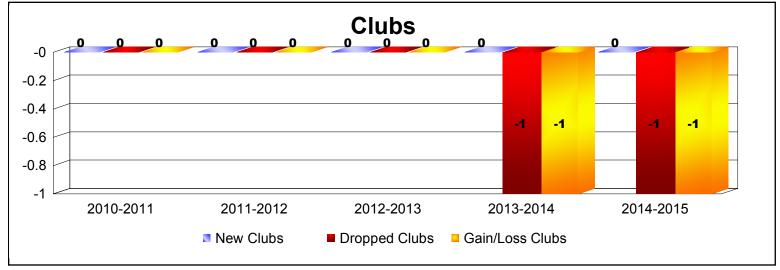
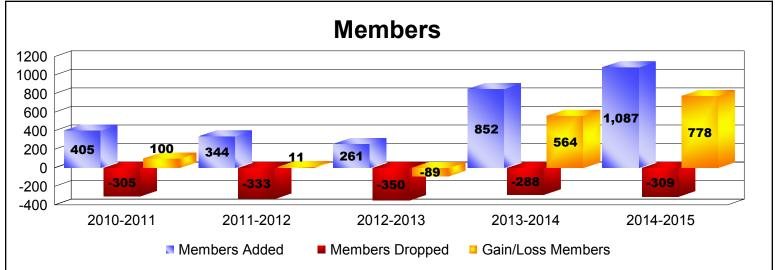
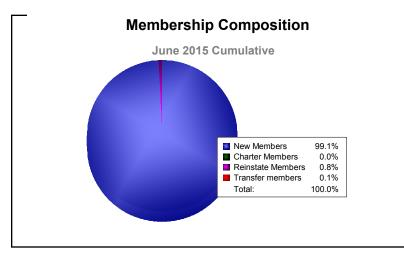
District 337 C

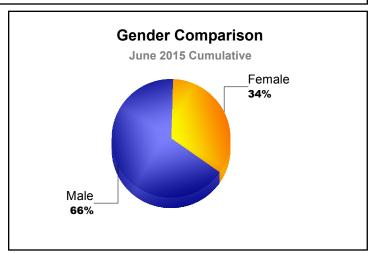
As of June 2015 Cumulative

Year	New Clubs	Dropped Clubs	Gain/ Loss Clubs	New Members	Charter Members	Reinstate Members	Transfer Members	Total Member Added	Total Members Dropped	Gain/ Loss Members
2010-2011	0	0	0	393	0	5	7	405	-305	100
2011-2012	0	0	0	332	0	8	4	344	-333	11
2012-2013	0	0	0	253	0	5	3	261	-350	-89
2013-2014	0	-1	-1	837	0	7	8	852	-288	564
2014-2015	0	-1	-1	1077	0	9	1	1087	-309	778
Average	0	0	0	578	0	7	5	590	-317	273









MBR0065 Page 1 of 1 7/23/2015 9:10:09AM